

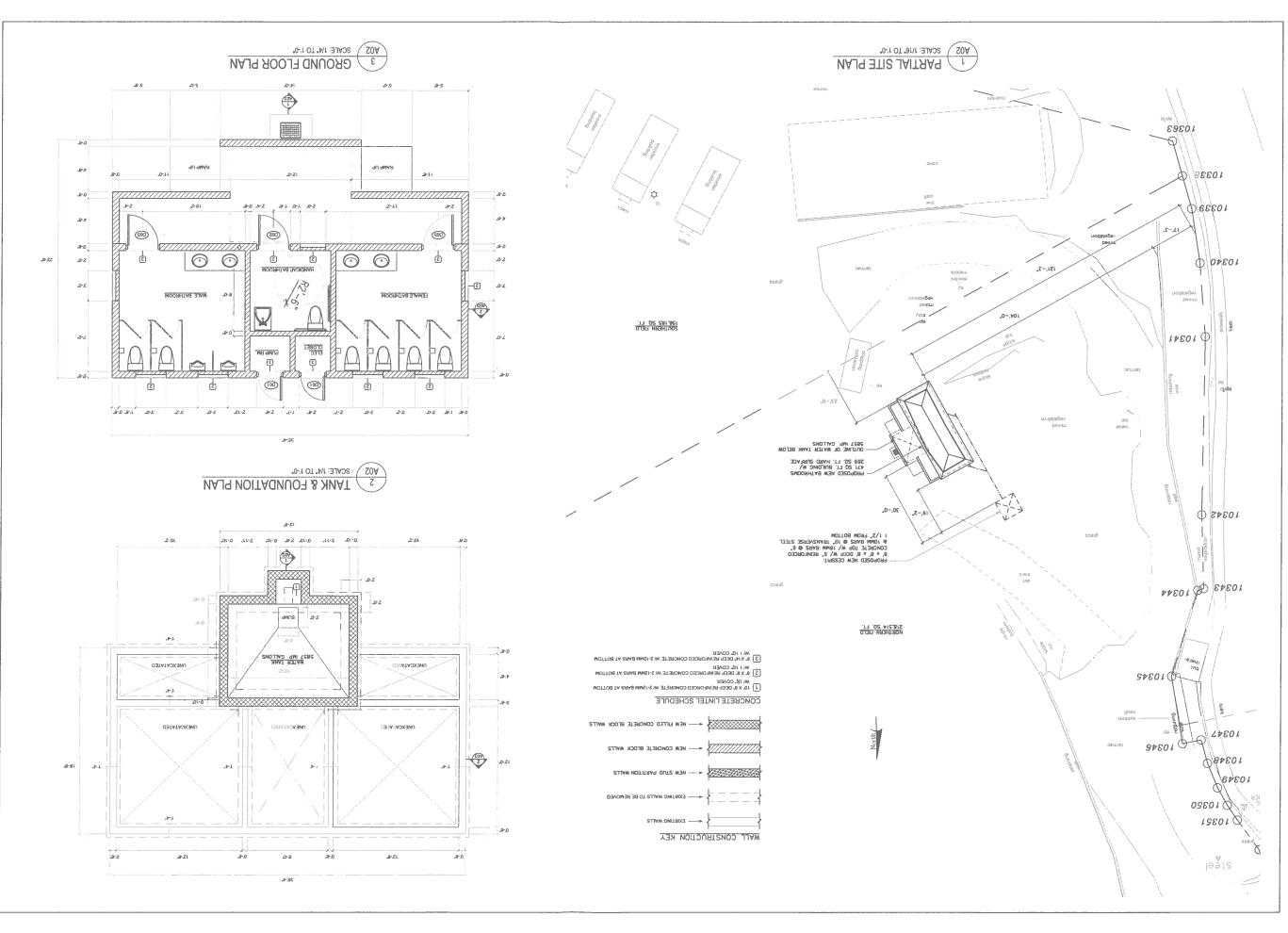
 $I \cup A$ 

230 J.A.T NWOHZ ZA

WHITE HILL FIELD 51 MIDDLE ROAD SANDYS BERMUDA SBO2

PROJECT: WHITE HILL FIELD NEW BATHROOMS 121102

This drowing is the exclusive property of the Enganew and the reproduction is sholle or in port is prohibited without prior written consent of the Engineer.



Z0A

 Date:
 AS SHORT NO.

 Drown by:
 AS SHOWN

 Checked by:
 T.A.T.

PARTIAL SITE PLAN
TANK & FOUNDATION PLAN
GROUND FLOOR PLAN

BEEMNDA SBOS 21 MIDDLE KOAD SANDYS MHITE HILL FIELD

PROJECT:
WHITE HILL FIELD
NEW BATHROOMS

REVISION:

CH GROUP Project: 151105

These drawings are not to be stoled.

and bosh of shake to responsible to read the contraction and the c

This drewing is to be read in conjunction with structural, mechanical cond/or of other structural, stockmentations as may be applicable.

This drowing is the exclusive property of the part consent on the reproduction in whole or in part part as prombined without property of the p

ENEKKT NOTES:
Email: #elford@donb@spju

George-Hodiey Group Lid.
Consultant Engineers
PLA: DESIGN : MALYZE : CONSTRUCTION WARGENEYS

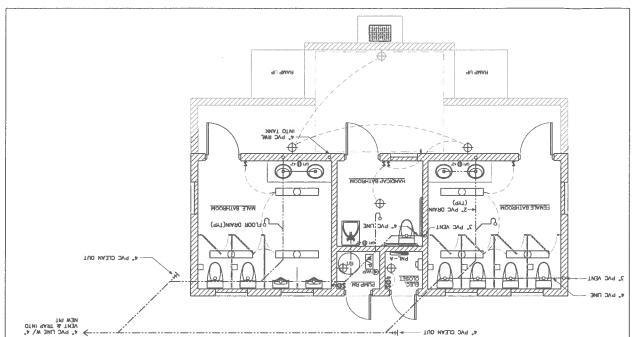


-- S. BAC AEMI

2" PVC VENT -----

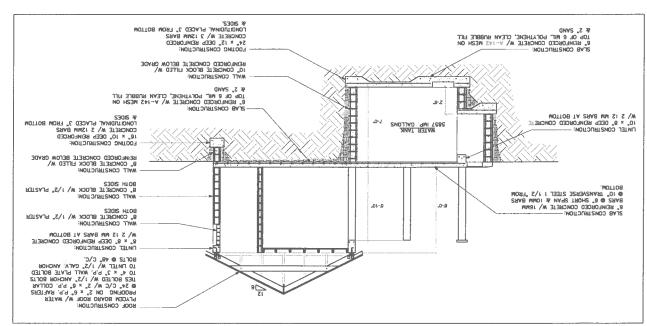
2, BAC AEAL-





	90	BELCO METER		SRUTXIR THOU GOTINUOM ONUJO	<b>+</b>	CF1 OUPLEX RECEPTACLE (20 omp/120 volts) installed above floor @ height shown	"Z» (Duo
25, CEITHE EVH	$\times$	TELEPHONE LOCK BOX	T	TELEPHONE OUTLET installed 12" above floor level	<b>A</b>	OUPLEX RECEPTACLE (15 amp/120 voits) Installed above 60or @ helgint shown	Φ«s.
52" CELLING FAN W/ UGHT KIT		CYBEE NIZION FOCK BOX	0	Installed 12" above floor level	Δ	OUPLEX RECEPTACLE (15 cmp./120 volts) Installed 12' sbove floor level	Ф
E2" CEILING EAN WATHCHT KIT		JSO ARIJ M\ POCKIND PREJEKA DOMEL ZMOKE OELECLOS	(S)	SINGLE RECEPTACLE (20amp 240 volts)	qw 👰	HEAT VENT LIGHT BWITCH (Installed 48" shows finished floor)	MH\$
PRESSURE TANK	14	FLUSH MOUNTED ELECTRICAL PANEL	x-JM4	RANGE RECEPTACLE (50 omp 240 voits)	ВФ	2 ShEED FAN CONTROL (tratalled 48" above	4\$
40 GALLON WATER NEATER (240 vollx)	(H/B)	30 2 POLE WP DISCONNECT SWITCH	□1	ORYER RECEPTACLE (30 amp 240 voits)		heriainit evoda "8h beliatani HÖTIW2 YAW h (100f)	*\$
EXTERIOR COLO VATER TA COLO VATER	1 17	VENT (CONDUIT TO EXTERIOR OF BUILDING)		3JOATTER RECEPTACLE (#Jlov O+S gmo OE)	n₫	3 WAY SWITCH (installed 48" above finished (100f)	2\$
WATER PUMP	d/#	WALL MOUNTED UGHT FIXTURE	<b>&amp;</b>	CHOPLEX RECEPTACLE W/ WEATHER PROOF	GEI ([) #D	SINGLE POLE SWITCH (Installed 48" above finish floor)	\$
		OF RECEND	NC SAME	ELECTRICAL & PLUMB			

A03 SCALE: 1/4" TO 1'-0" CROSS SECTION



	VO3 SCALE: 1/4" TO 1'-0"
ABBLE FILL.	# 5, 2YNO  JOB DE P ME BOTALHENE CIEWN BE  Q. BEINEONEED CONCREEE N\ Y=145  ——2TVB CONCREMENUM CONCREMENT CONC
BOLLOW & SIDES  F. X JO., DEEP REINLOKSED  - FOOTING CONSTRUCTOR  -	
GRADE  6" CONCRETE BELOW  WALL CONSTRUCTION:	
PLASTER BOTH SIDES  B" CONCRETE BLOCK W/ 1/2"  WALL CONSTRUCTION:	
B" x 10" DEEP REWFORCED CONCRETE W/ Z 12 WM BARS T 80TTOW	
BOILZ @ 48, C/C.  FINIET M.\1/S, CVCY VNCHOB  FINIET M.\1/S, WICHOB  M.\1/S, WICHOB BOILZ 10 4, x  Z, e, b'o WICHOB BOILZ 10 4, x  E, b'o WELEUS © Sq. C/C M.\  ALCORE BOWND BOOK M.\ ON S, x  BOOK CONZIBICION:	

 $\Sigma OA$ 

SHEET NO. Cuecked by: .T.A.T GES. Drawn by: NWOHS SA 200)6: NOV 2015

PLUMBING & ELECTRICAL ROOF PLAN CROSS SECTIONS

BERMUDA SB02 SI MIDDLE ROAD SANDY WHITE HILL FIELD \*SS3800V

> NEW BATHROOMS WHITE HILL FIELD PROJECT: CH CROUP Project:

121102

- Darious ac or 100 for 50 scored.c

the controlor state be responsible to read the description, and to repart only description; a smission to the Engineer prior to construction.

this drowing is the exclusive property of the Engineer and the epiroduction in whick or in part, is prohibited without prior written consent of the Engineer.

CENERAL NOTES:

PLAN : DESKAN : KAMLYZE : CONSTRUCTION ANAMERWENT

B1 SOmeraki Rood, MAOJ, Bermudo

Teleshone: 441-272 - 202 - 201

Teleshone: 441-272 - 202

Teleshon Consulton Engineers
Consulton Engineers

## Mew Bathrooms White Hill Field

					The second secon		
1	0-,7		PVC Louvers	Owner Supplied Owner Supplied	Installed by Contractor Installed by Contractor		
1	"0-'E		PVC Door	Owner Supplied	Installed by Contractor		
D005	"0-'5	"8-'8	PVC Door	boilgan 2 segui	agtocatagg vd bolletani		
.oV	Width	ГИСТН	Description	Coordination	SejoN		
		or Size					
Door Sc	Door Schedule						
S			Bathroom Partition	Owner Supplied	Installed by Contractor		
b			Dry wall ceiling	BY Contractor	b <sub>9</sub> tnisq		
8			Painted	BY Contractor	Colors TBC		
7	8	"8	Porcelain wall	Contractor supplied	hgid 'ट ot ∍lit ∍tidw		
	tZ		Porcelain Floor	Contractor supplied	ətidw		
.oN	Midth	ГИСТН	Description	Coordination	Notes		
		əzi2 əl					
HINISH	INISH SCHEDNIE						