

COVID-19

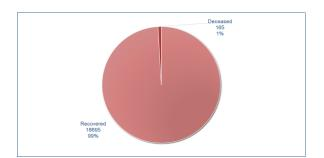


Updated 31 March 2023

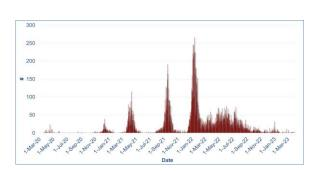
(Coronavirus)

Rt: ≤1 (7-day est.)

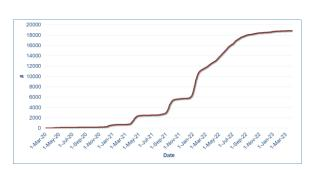
STATUS OF REPORTED CASES



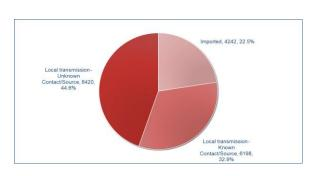
DAILY NUMBER OF REPORTED CASES



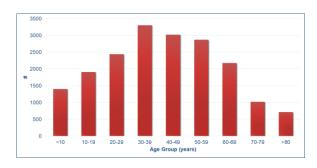
CUMULATIVE NUMBER OF REPORTED CASES



CASES BY TRANSMISSION CLASSIFICATION

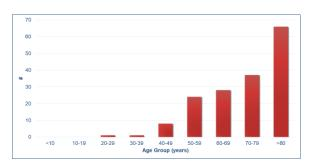


CASES BY AGE GROUP



Average (mean) age: 41 Male: 46%

DEATHS BY AGE GROUP



Average (mean) age: 74 Male: 52%

