

COVID-19 CONSTRUCTION PROJECT SAFETY CHECKLIST

Introduction

This document is to be completed by the primary contractor and forwarded to the Safety and Health Office prior to the commencement of works. The COVID-19 control measures highlighted below must be in place before works commence. Failure to maintain these COVID-19 controls may result in works being suspended or site closure.

Post Office Building 56 Church Street Hamilton, HM 12, Bermuda Office: 297-7651

Email: dwsimmons@gov.bm

Project Description			
Project Name			
Building Permit #			
Project Start / End dates	Mm/dd/yyyy	Mm/dd/yyyy	
Project Location			
Project Contacts	Name	Phone Number	Email
Primary Contractor			
Project Manager			

Required COVID-19 Project Controls				
S	NO			
-	S			

HSE 023 FORM #2 1



Handwashing facilities (e.g. soap/water or hand sanitizer 60% alcohol) at every entrance; maintain stock.	
No sharing of tools or equipment; If sharing is required there must be a system in place for sanitizing equipment between uses by different employees.	
Schedule or Log for cleaning surfaces/objects.	
Employees must maintain 6-ft physical distancing / Post signage	
Face masks must be available; used by all persons on site.	
Prohibit any gatherings of staff.	
Manage interactions during deliveries / Maintain physical distancing.	
Stagger trades to minimize worker density.	
Any person (employee, visitor, subcontractor, etc.) with COVID-19 symptoms not allowed on site / Post sign at entrance.	
Site to have daily attendance log (for workers and visitors).	


Plan Review I have reviewed the above checklist and affirm the required controls listed above are established at the project.					
Position	Name (Print)	Signature	Date (mm/dd/yyyy)		
Primary Contractor					

- FOR OFFICIAL USE ONLY -						
	Name (Print)	Signature	Date (mm/dd/yyyy)			
Reviewed by						
Follow-up Action	YES	NO	•			

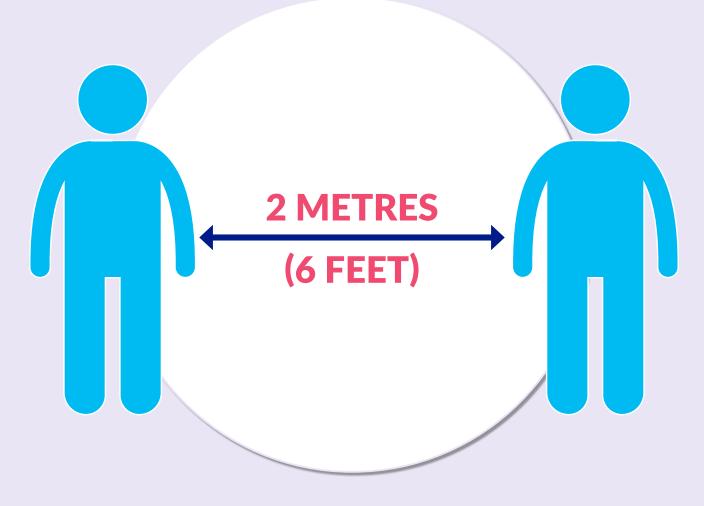
HSE 023 FORM #2 2



COVID-19 (Coronavirus)



Stop the Spread



THE SPREAD OF COVID-19 (CORONAVIRUS) STOPS WITH YOU.

The well-being of your family, your neighbourhood, our community depends on you.

There must be two metres (six feet) between you and the next person.

YOU MAKE THE DIFFERENCE!

Stay informed on the latest developments about COVID-19 by visiting the Government of Bermuda's website https://www.gov.bm/coronavirus







Do you have: a cold, cough, or fever?




Have you recently travelled to a novel coronavirus (COVID-19) affected area or been in contact with a person who has COVID-19?

If you answered yes to any of these questions, please call before entering this facility and provide your history. We will then give you further instructions.







Coronavirus/COVID-19 Prevention Tips



CLEANSE HANDS

Frequently cleanse hands with soap and water or an alcohol-based hand sanitizer.



COVER NOSE AND MOUTH

When coughing or sneezing cover your nose and mouth.



AVOID CLOSE CONTACT

Avoid close contact with people who are sick.



AVOID TRAVEL

If you have a fever, cough or flu-like symptoms, avoid travel.












COVID-19





How to wear a face covering (Mask)

For most of us, wearing a mask or face covering is new and we're not used to the feeling. If it is a bit stuffy, you are probably wearing it right! And the most important thing is NOT TO FIDGET with the mask/face covering. Once it is on, leave it on while you are out in public e.g. grocery store, pharmacy, etc.

Here are more Dos and Don'ts





DON'T: Leave your chin exposed



DON'T: Wear your mask loosely with gaps on the sides



DON'T: Wear the mask below your nose



DON'T:

Wear your mask so it only covers the tip of your nose



ridge est to



DO: Wear your mask so it comes all the way up, close to the bridge of your nose, and all the way down under your chin. Do your best to tighten the loops or ties so it's snug around your face, without gaps.

How to take a mask on and off:

Not only must we learn how to wear the mask, but also the safe way to take it off and on.

Remember! Wearing a mask does NOT stop the need to wash your hands or to practice social distancing (no elbow bumps, fist bumps)

- Always wash your hands before and after wearing a mask.
- Use the ties or loops to put your mask on and pull it off.
- Don't touch the front of the mask when you take it off.
- For apartment or condo dwellers, put the mask on and remove it while inside your home. Elevators and stairwells can be high-contamination areas.
- Wash and dry your cloth mask daily and keep it in a clean, dry place.
- Don't have a false sense of security make sure you continue to stay home as much as possible, wash hands and practice social distancing.

Stay informed on the latest developments about COVID-19 by visiting the Government of Bermuda's website coronavirus.gov.bm



