


# COVID-19

(Coronavirus)



Rt: ≤1 (7-day est.)

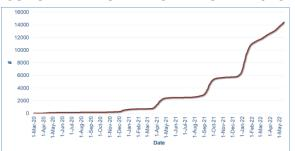
#### **CURRENT STATUS OF REPORTED CASES**



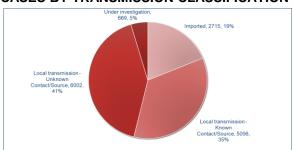
# DAILY NUMBER OF REPORTED CASES



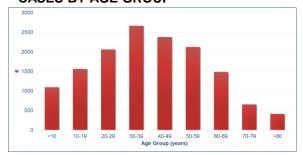
## **CUMULATIVE NUMBER OF REPORTED CASES**



## CASES BY TRANSMISSION CLASSIFICATION

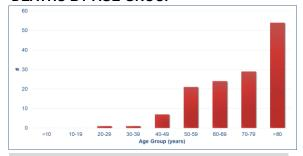


#### **CASES BY AGE GROUP**



Average age: 40 Male: 46%

## **DEATHS BY AGE GROUP**



Average age: 73 Male: 52%

